

SPECIFICATIONS

Series 200 Pressure Balance Shower by Shower Set

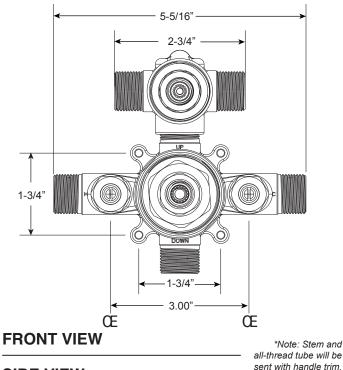
FEATURES:

- · Forged brass construction
- · Valve cartridge 18.30.893
- Diverter cartridge: 18.30.898
- · Adjustable hot limit safety stop
- · Reversible cartridge
- 4.5 GPM @ 45 PSI
- · Certified to meet or exceed the following codes and standards: ASME A112.18.1/CSAB 125.1-2012

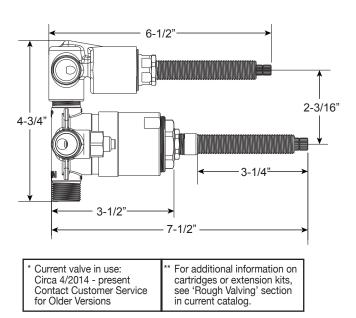
1.001467 (1.001467T - Trim Only)

Alexandria Handle

16 pt.

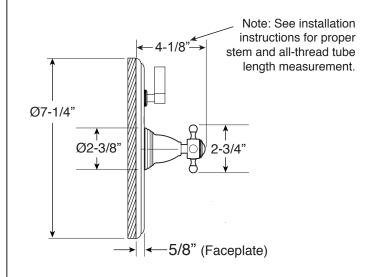


SIDE VIEW



Please Note:

Must purchase the two desired shower components separately. See current catalog for shower component options.



Note: Measurements are subject to change. No responsibility is assumed for use of superseded or voided pages.



Pressure Balance Shower by Shower Set

Please Note: 1.001467

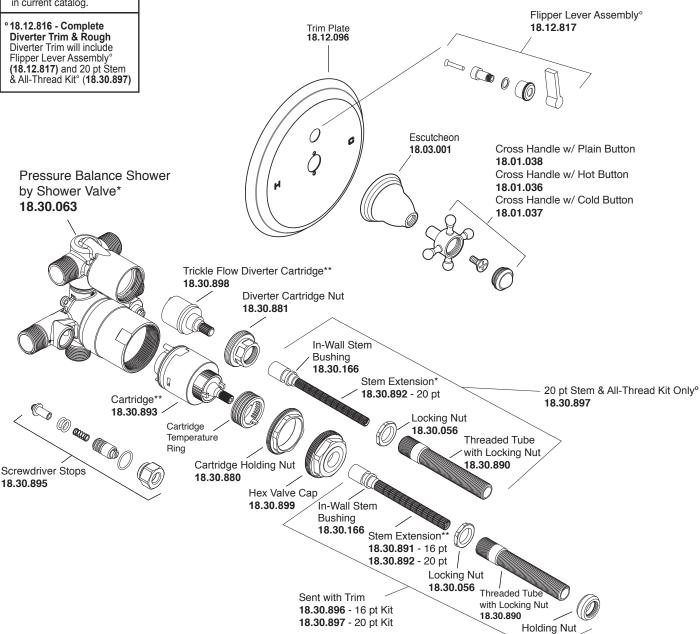
Must purchase the two desired shower components separately.

Alexandria Handle

See current catalog for shower component options.

16pt.

- Current valve in use: Circa 4/2014 - present Contact Customer Service for Older Versions
- * For additional information on cartridges or extension kits, see 'Rough Valving' section in current catalog.
- °18.12.816 Complete Diverter Trim & Rough
 Diverter Trim will include



Note: Measurements are subject to cancellation. No responsibility is assumed for use of superseded or voided pages.