

HORIZONTAL32, HORIZONTAL40, HORIZONTAL48, HORIZONTAL56, HORIZONTAL64, HORIZONTAL72

Features

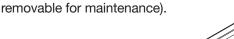
- Removable.
- Made of 304 stainless steel
- Brushed and polished stainless steel, available in six different standard lengths
- Spacers are required to hold the cover to the drain body

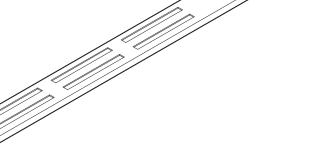
HORIZONTAL Drain Cover

- Can be used with both ShowerLine and ProLine drains
- Can be cut on site to fit exact finished opening
- Height adjustable with use of spacers.

Note: Quickdrain recommends that cover needs to span the full width of the shower from vertical to vertical surface (wall to wall or wall to curb).

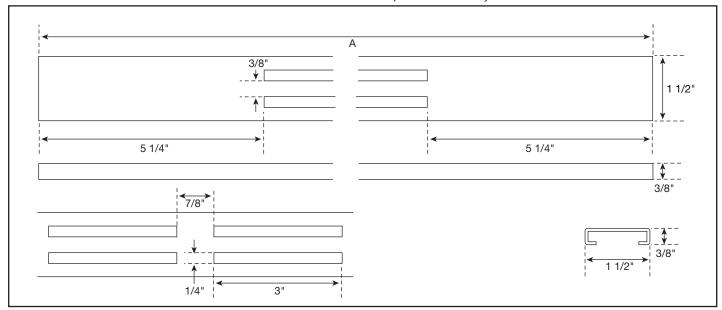
Do Not grout the cover (cover must remain removable for maintenance)





Model Number	A	ShowerLine Drain*	ProLine Drain*
HORIZONTAL32	32"	PVC2430D	PLD26, PLD27.5
HORIZONTAL40	40"	PVC3240D	PLD30, PLD33, PLD36
HORIZONTAL48	48"	PVC4048D	PLD40, PLD44, PLD46
HORIZONTAL56	56"	PVC4856D	PLD48, PLD52
HORIZONTAL64	64"	PVC5664D	PLD57
HORIZONTAL72	72"	PVC6472D	PLD63, PLD68

*Compatible drain body for cover.



Rev JAN 2015 (pg. 1 of 1)





Office: 970.668.0805 or 866.998.6685 | Fax: 866.357.8502 | P.O. Box 1358 | Frisco, Colorado 80443

quickdrainusa.com