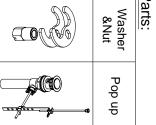
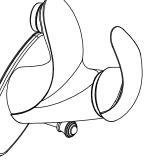
10 YEAR MANUFACTURERS LIMITED WARRANTY and consequential and workmanship for a period of Ten(10) nithe date of purchase as shown on the purchaser's receipt. any is limited to defective parts only, labor charges and/or damage iron improper installation, repair or replacements, as well as and consequential damages connected therewith are excluded. age to this faucet as a result of misuse, abuse, neglect, accident, or installation or any use not consistent with the instructions furnished void his warranty. ent parts can be obtained from your local dealer. Freight cost is not y manufacturer. ON!!! nes must be completely flushed before use to avoid debris&clogs in rsystem leading to mal-function and reduction of water flow. ry to be void if water lines are not flushed before use of new faucet and warranty. PROBLEMS SHOOTING BLEM CAUSE cause of any strength may damage the finish of your faucet and warranty work as eat and spring are spring eath handle Bonnet nut has come loose Remove the handle and the bonet nut work seat and spring are row the handle and the bonet nut is gendor eath handle Remove the handle and the bone areator is diriy or aged relates a erator is diriy or aged Release areator and check on replace the valve seat and pripa are spring to the spring to the spring to the bonet nut is aged or replace with may aspend to the place with mas aspend to the place the valve seat and to th	6240 Prescott Court,Chin	Actate the right stem stop assembly 180 degrees	Handle install backward	Handles works backward
IMITED WARRANTY IMITED WARRANTY URE faucet are warranted to original retail purchaser material and workmanship for a period of Ten(10) rehase as shown on the purchaser's receipt. Imited amage sconnected therewith are excluded. stallation, repair or replacements, as well as a result of misuse, abuse, neglect, accident, or ny use not consistent with the instructions furnished ity. Imited amages connected therewith are excluded. e obtained from your local dealer. Freight cost is not rig to mal-function and reduction of water flow. Imited amage scone use, to avoid debris&clogs in gto mal-function and reduction of water flow. reader lines are not flushed before use of new faucet. Imited amage the finish of your faucet and given in the score loose Remove the handle and tightening the bonnet nut has come loose Remove the handle and tightening the bonnet nut has come loose Remove the valve seat and work or periace with new aerator Aerator is dirty or aged Replace the valve seat and check on replace with new aerator	TECHNICAL SUPPOF	Clean with mild soap and warm water as often as possible	sed by stubborn water	Faucet is dirty
10 YEAR MANUFACTURERS LIMITED WARRANTY FAUCETURE faucet are warranted to original retail purchaser iate of purchase as shown on the purchaser's receipt. limited to defective parts only.labor charges and/or damage proper installation, repair or replacements, as well as onsequential damages connected therewith are excluded. this faucet as a result of misuse, abuse, neglect, accident, or tition or any use not consistent with the instructions furnished us be completely flushed before use, to avoid debris&clogs in am leading to mal-function and reduction of water flow. e void if water lines are not flushed before use of new faucet. res of any strength may damage the finish of your faucet and work furnished in that scome loose Remove the handle and work the bandle and work the bandle and work the bandle and work the band in the seat and spring are None that and spring are Remove the valve seat and spring are None Reprose the valve seat and spring are	www.kingstonbrass.com	Release aerator and check on rubber gasket if aged or replace with new aerator		Inconsistent water from pattern
10 YEAR MANUFACTURERS LIMITED WARRANTY CETURE faucet are warranted to original retail purchaser of purchase as shown on the purchaser's receipt. ted to defective parts only.labor charges and/or damage per installation, repair or replacements, as well as aquential damages connected therewith are excluded. faucet as a result of misuse, abuse, neglect, accident or or any use not consistent with the instructions furnished arranty. can be obtained from your local dealer.Freight cost is not truer. can be obtained from your local dealer.Freight cost is not truer. id if water lines are not flushed before use of new faucet. of any strength may damage the finish of your faucet and before use of new faucet and some loose rightening the bonnet nut has come loose rightening the bonnet nut has come loose		Replace the valve seat and spring	seat and spring are	Leaks from the spout
EAR MANUFACTURERS		Remove the handle and tightening the bonnet nut		Leaks underneath handle
EAR MANUFACTURERS		CORRECTIVE ACTION	CAUSE	PROBLEM
EAR MANUFACTURER'S LIMITED WARRANTY E faucet are warranted to original retail purchaser aterial and workmanship for a period of Ten(10) ase as shown on the purchaser's receipt. afective parts only, labor charges and/or damage allation, repair or replacements, as well as I damages connected therewith are excluded. I damage the finish of your faucet and I rength may damage the finish of your faucet and I damages are not flushed before use of new faucet. I rength may damage the finish of your faucet and I damages are not flushed before use of new faucet. I rength may damage the finish of your faucet and I damages are not flushed before use of new faucet. I rength may damage the finish of your faucet and I damages are not flushed before use of new faucet. I rength may damage the finish of your faucet and I damages are not flushed before use of new faucet. I damages are not flushed before use o		G	ROBLEMS SHOOTIN	ld
LIMITED WARRANTY Enucet are warranted to original retail purchaser aterial and workmanship for a period of Ten(10) rase as shown on the purchaser's receipt. Image efective parts only,labor charges and/or damage allation,repair or replacements, as well as I damages connected therewith are excluded. Image is a result of misuse, abuse, neglect, accident, or use not consistent with the instructions furnished Image blained from your local dealer.Freight cost is not Image in avoid debris&clogs in or mal-function and reduction of water flow. ar lines are not flushed before use of new faucet. Image in a second consistent with the instructions furnished		finish of your faucet and	strength may damage the	3.Use of abrasives of any void this warranty.
EAR MANUFACTURER'S LIMITED WARRANTY E faucet are warranted to original retail purchaser aterial and workmanship for a period of Ten(10) rase as shown on the purchaser's receipt. afective parts only,labor charges and/or damage allation,repair or replacements, as well as I damages connected therewith are excluded. I damages connected therewith are excluded. Is a result of misuse,abuse,neglect,accident,or use not consistent with the instructions furnished bbtained from your local dealer.Freight cost is not letely flushed before use,to avoid debris&clogs in o mal-function and reduction of water flow.		before use of new faucet.	ater lines are not flushed b	2.Warranty to be void if wa
EAR MANUFACTURER'S LIMITED WARRANTY E faucet are warranted to original retail purchaser aterial and workmanship for a period of Ten(10) nase as shown on the purchaser's receipt. efective parts only.labor charges and/or damage allation,repair or replacements,as well as I damages connected therewith are excluded. I damages connected therewith are excluded. I damages connected therewith are excluded. Use not consistent with the instructions furnished btained from your local dealer.Freight cost is not		, to avoid debris&clogs in ction of water flow.	npletely flushed before use g to mal-function and reduc	1.Water lines must be con your water system leading
EAR MANUFACTURER'S LIMITED WARRANTY E faucet are warranted to original retail purchaser aterial and workmanship for a period of Ten(10) nase as shown on the purchaser's receipt. efective parts only,labor charges and/or damage allation,repair or replacements, as well as I damages connected therewith are excluded. I damages connected therewith are excluded. Is a result of misuse,abuse,neglect,accident,or use not consistent with the instructions furnished btained from your local dealer.Freight cost is not				CAUTIONIII
EAR MANUFACTURER'S LIMITED WARRANTY E faucet are warranted to original retail purchaser aterial and workmanship for a period of Ten(10) nase as shown on the purchaser's receipt. efective parts only,labor charges and/or damage allation,repair or replacements, as well as I damages connected therewith are excluded. I damages connected therewith are excluded. Is a result of misuse,abuse,neglect,accident,or use not consistent with the instructions furnished	(1	dealer.Freight cost is not	e obtained from your local	Replacement parts can be covered by manufacturer.
. ige 0) aser	\frown	se,neglect,accident,or he instructions furnished	t as a result of misuse,abu iy use not consistent with t ty.	Any damage to this faucet improper installation or an by us,will void this warrant
en(10)		charges and/or damage ments,as well as erewith are excluded.	defective parts only,labor stallation,repair or replacei tial damages connected th	This warranty is limited to resulting from improper insincidental and consequent
	KIN	to original retail purchaser) for a period of Ten(10) ırchaser's receipt.	JRE faucet are warranted t material and workmanship rchase as shown on the pu	All parts of this FAUCETU to be free from defects in years from the date of pur
			LIMITED WARRANTY	10

CODE APPROVAL:LA#M-000018

www.kingstonbrass.com TOLL-FREE CUSTOMER SERVICE: 877-2-KBRASS TECHNICAL SUPPORT E-mail:service@kingstonbrass.com 6240 Prescott Court,Chino,CA91710





KINGSTON CREATION



For Use With FF's Single Handle Lavatory Faucets INSTALLATION INSTRUCTIONS

Basin Wrench

Adjustable Wrench

Teflon's Tape

Silicone Sealant

HP HP

5

89

Pipe Wrench

Screwdriver

Supply Line Flexible Water

Plumber's Putty

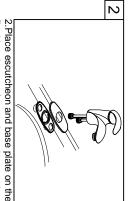
ω

Before Beginning Installation.

2.Shut off both supply lines after flushing 3.Recommended faucet hole diameter to be 1-1/2" clogs into waterway & cartridge system of new faucet fixture. 1. Flush plumbing lines to clear debris in pipe and plumbing lines to avoid existing





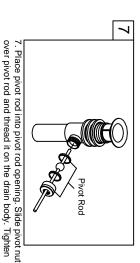


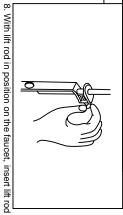







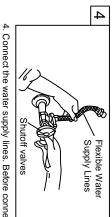
firmly.



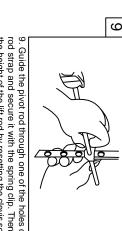


through lift rod strap and secure with the clevis screw.

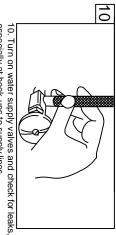




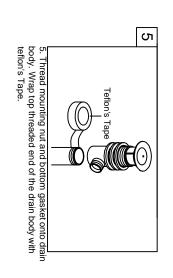
4. Connect the water supply lines. Before connecting an adjustable wrench. threads on the inlet shanks and shut off valves with the supply lines, apply pipe joint compound to the

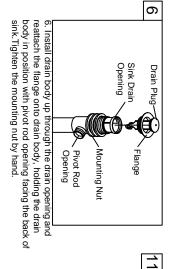



rod strap and secure it with the spring clip. Then adjust the height of the lift rod by resetting the clevis screw. Guide the pivot rod through one of the holes on the lift



especially at hook-ups to supply lines.







from clogging your aerator. Allow both hot and cold water to run for one minute. Replace aerator. faucet for the first time. This is to prevent any deposits

2009-2-A