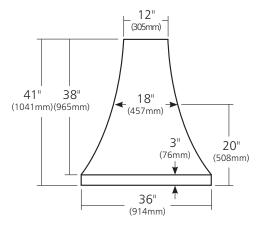


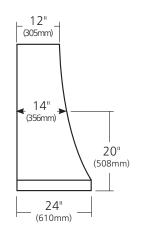
## **SPECIFICATIONS**

# **CHALET**





SIDE VIEW



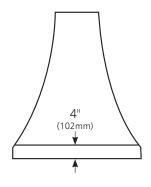


CPR735 - Brushed Nickel

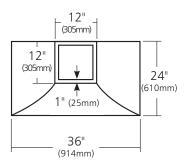
CPR732 - Antique

- 36"w x 24"d x 41"h (914mm x 610mm x 1041mm)
- Hand hammered 16 gauge recycled copper
- Professional grade ventilation system
- Highly efficient baffle filtration
- 600 CFM motor with variable speed control
- Dimmer controlled Halogen lighting

**REAR VIEW** 



TOP VIEW



### **INSTALLATION**

• Wall Mount

#### STANDARDS COMPLIANCE

UL Listed

#### **SOUND RATINGS**

Internal 600 CFM

High Speed: 5.5 Sones / 62 dBA Low Speed: 3.8 Sones / 50 dBA Background Sound Level 39 dBA

(Distance 12" (305mm) below Filter Intake)

#### **IMPORTANT**

Due to the handcrafted nature of this product, it will vary in finish, texture, hammering, and other details. Dimensions may vary up to 1/2" (13mm). We strongly recommend waiting for the actual product before making any installation cuts.